

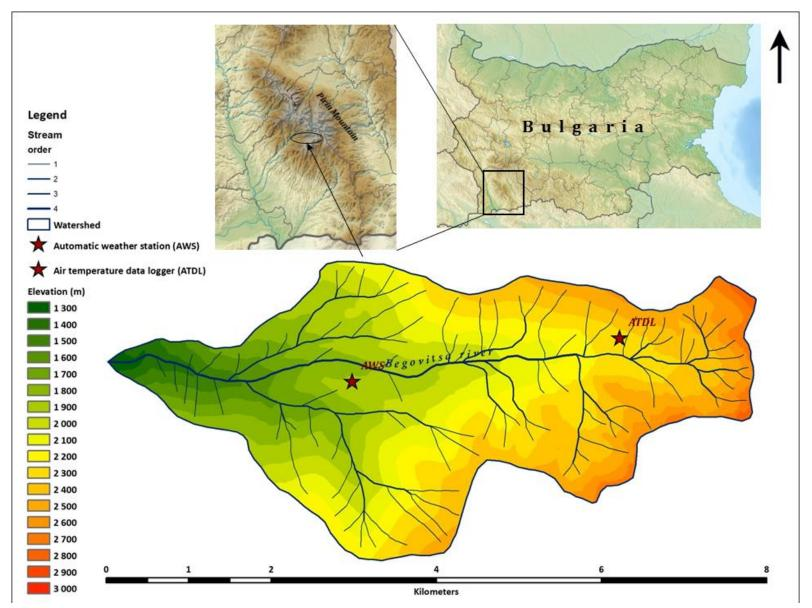
Nina Nikolova, Georgi Rachev, Dimitar Krenchev

Sofia University "St. Kliment Ohridski" Bulgaria

# **Motivation**

- •The characteristics of air temperature in mountainous areas provide important information about climate change and variability and are essential for the occurrence of various geomorphological processes as well as for touristic activities development;
- Mountain areas have a large resource potential;
- •The environment in the mountainous areas is extremely sensitive to climate change and anthropogenic activity also and can be a good indicator of existing and expected climate change;
- •The scientific investigation about climate in mountainous regions of Bulgaria are still insufficient due to the lack of meteorological measurements, especially in recent decades;
- •Scientific project titled "Environment under climate change in the Pirin Mountain", financed by National Scientific Fund, Ministry of Education and Science Bulgaria;
- •Environmental monitoring organized by the Department of Climatology, Hydrology and Geomorphology, Sofia University.

# • Study area





Meteorological monitoring

Automatic Weather Station (AWS)
Wireless Vantage Pro2
m a.s.l

Temperature logger LOGTAG TRIX - 8 m a.s.l



- Data and methods
- Hourly daily– monthly data
- Period 2015 2018 January, April, July and October
- Extremely cold days the days with daily air temperature less than or equal to 5-th percentile for the respective month;
- Extremely warm days the days with daily air temperature more than or equal to 95-th percentile for the respective month
- ☐ synoptic situation for the extremely cold and extremely warm days

Data and methods

- ✓ number of frost days (the days with daily minimum temperature < 0 °C);
- ✓ number of icing days (the days with daily maximum temperature < 0 °C) and
- ✓ number of summer days (the days with daily maximum temperature > 25 °C)

# Results

#### Monthly mean air temperature

	January	April	July	October
2015		4.1	15.4	6.5
2016	-4.1	6.8	14.9	6.6
2017	-5.9	2.1	15.3	5.1
2018	-1.7	7.6	13.8	7.2

#### Monthly minimum air temperature

	January	April	July	October
2015		0.3	10.5	6.1
2016	-6.8	3	10.3	3.2
2017	-9.1	-1.5	10.6	1.8
2018	-4.5	3.3	9.6	1.7

#### Monthly maximum air temperature

	January	April	July	October
2015		8.9	20.9	9.5
2016	-1.2	12.1	20.1	10
2017	-3	6.6	20.5	9.4
2018	1.3	12.8	18.7	9.2

# • Results - extremely temperature days

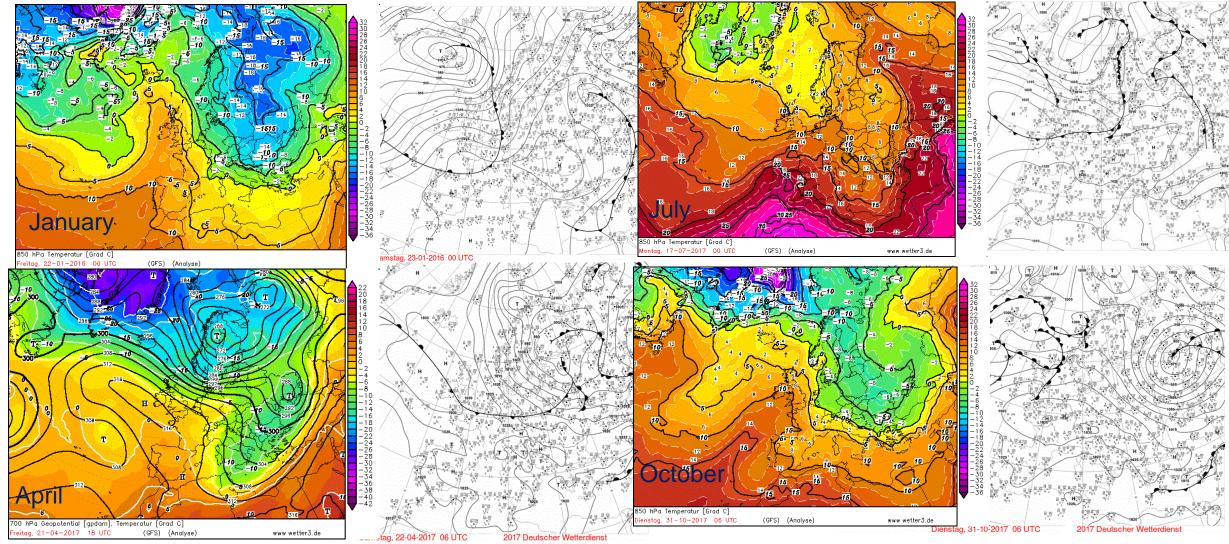
Extremely cold	Extremely warm	
Janu	ary	
01.01.2016	06.01.2016	
22.01.2016	07.01.2018	
23.01.2016	08.01.2018	
09.01.2017	09.01.2018	
	10.01.2018	

Extremely cold	Extremely warm
Ар	oril
26.04.2016	17.04.2016
08.04.2017	18.04.2016
20.04.2017	19.04.2016
21.04.2017	23.04.2018
22.042017	24.04.2018

Extremely cold	Extremely warm	
July		
01.07.2015	21.07.2015	
16.07.2017	30.07.2015	
17.07.2017	01.07.2017	
28.07.2017	02.07.2017	
09.07.2018	12.07.2017	
10.07.2018	13.07.2017	

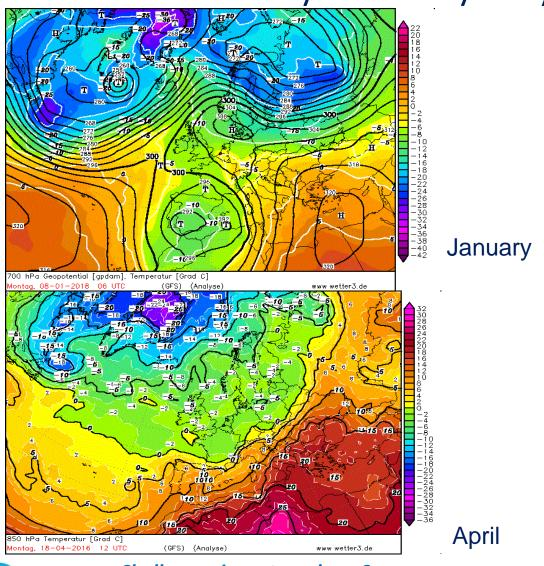
Extremely cold	Extremely warm	
Octo	ober	
31.10.2015	01.10.2016	
29.10.2017	02.10.2016	
30.10.2017	03.10.2016	
31.10.2017	15.10.2016	
25.10.2018	16.10.2016	
	17.10.2017	

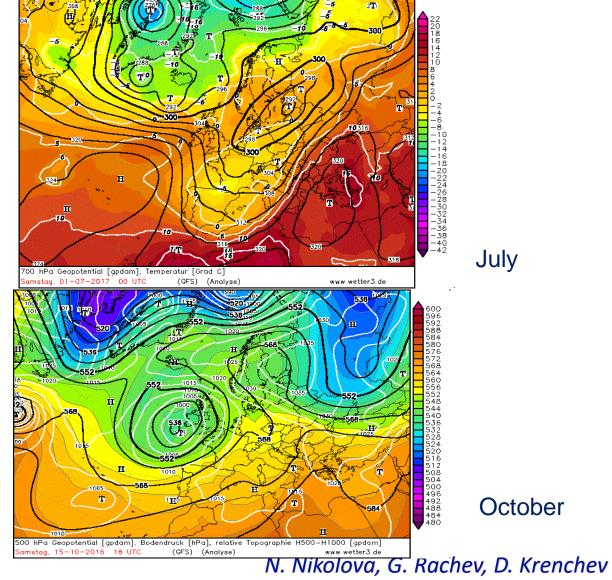
• Results – extreme cold days – synoptic conditions





Results – extremely warm days – synoptic conditions





Sofia University, Bulgaria

Challenges in meteorology 6, 15-16 November 2018, Zagreb, Croatia

# • Results – extreme temperature indices

	January	April	October
2015		8	6
2016	27	5	3
2017	23	17	8
2018	28	21	9

number of frost days (the days with daily minimum temperature < 0 °C)

	January	April	October
2015		0	
2016	16	0	
2017	19	2	
2018	13	2	

number of icing days (the days with daily maximum temperature < 0 °C) number of summer days (the days with daily maximum temperature > 25 °C)

	July
2015	1
2016	0
2017	5
2018	0

- Conclusion
- ✓ Extremely warm months have been observed mainly in 2018;
- ✓ Exception is July with extremely warm 2017 where some summer days have been observed at the altitude 1800 m.
- √ The number of frost days in April is higher than in October
- ✓ Despite of increasing of temperature in 2017 and 2018 icing days are observed in April
- ✓ The occurrence of extremely temperature days is connected to the meridional air transport – for high temperatures from southwest and for low temperatures – from north-northwest
- ✓ The high air pressure over the Balkan peninsula has not a big influence for extremely high temperature but it is very important for the extremely low temperatures.

Extreme Air Temperature at the Southwestern Slope of Pirin Mountain (Bulgaria) THANK YOU FOR ATTENTION



Challenges in meteorology 6, 15-16 November 2018, Zagreb, Croatia

N. Nikolova, G. Rachev, D. Krenchev Sofia University, Bulgaria